

Agilent T-13/4 (5 mm), T-1 (3 mm), High Intensity, Double Heterojunction AlGaAs Red LED Lamps

Data Sheet

HLMP-D101/D105, HLMP-K101/K105

Description

These solid state LED lamps utilize newly developed double heterojunction (DH) AlGaAs/GaAs material technology. This LED material has outstanding light output efficiency over a wide range of drive currents. The color is deep red at the dominant wavelength of 637 nanometres. These lamps may be DC or pulse driven to achieve desired light output.

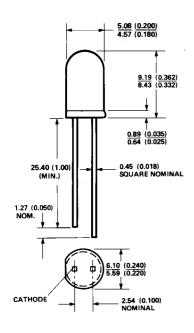
Features

- Exceptional brightness
- · Wide viewing angle
- Outstanding material efficiency
- · Low forward voltage
- CMOS/MOS compatible
- TTL compatible
- Deep red color

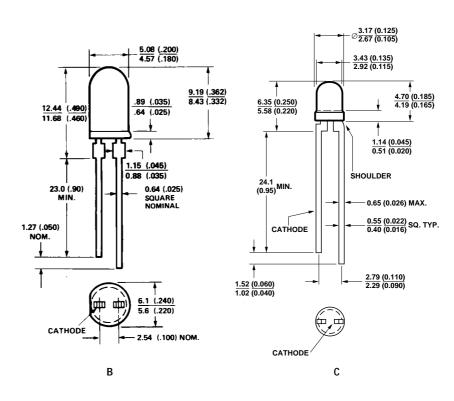
Applications

- · Bright ambient lighting conditions
- · Moving message panels
- Portable equipment
- General use

Package Dimensions



1. ALL DIMENSIONS ARE IN MILLIMETRES (INCHES).
2. AN EPOXY MINISCUS MAY EXTEND ABOUT
1 mm (0.040") DOWN THE LEADS.






Selection Guide

		Luminous Intensity Iv (mcd) at 20 mA			2 0 _{1/2} [1]	Package
Package Description	Device HLMP-	Min.	Тур.	Max.	Degree	Outline
T-1 3/4 Red Tinted Diffused	D101	35.2	70.0	_	65	A
	D101-J00xx	35.2	70.0	_	65	Α
	D101-JK0xx	35.2	70.0	112.8	65	Α
T-1 3/4 Red Untinted Non-diffused	D105	138.0	240.0	_	24	В
	D105-M00xx	138.0	240.0	_	24	В
	D105-NO0xx	200.0	290.0	580.0	24	В
T-1 Red Tinted Diffused	K101	22.0	45.0	_	60	С
	K101-100xx	22.0	45.0	_	60	С
	K101-IJ0xx	22.0	45.0	70.4	60	С
T-1 Red Untinted Non-diffused	K105	35.2	65.0	_	45	С
	K105-J00xx	35.2	65.0	_	45	С
	K105-KL0xx	56.4	110.0	180.4	45	С

Note:

Part Numbering System



^{1.} $\theta_{1/2}$ is the off axis angle from lamp centerline where the luminous intensity is 1/2 the on-axis value.

Absolute Maximum Ratings at $T_A=25^{\circ}C$

Value	
300 mA	
20 mA	
30 mA	
87 mW	
5 V	
500 mA	
110°C	
-20 to +100°C	
-55 to +100°C	
250°C for 3 seconds	
260°C for 5 seconds	

Notes:

- 1. Maximum I_{PEAK} at f = 1 kHz, DF = 6.7%.
- 2. Refer to Figure 6 to establish pulsed operating conditions.
- 3. Derate linearly as shown in Figure 5.
- 4. The transient peak current is the maximum non-recurring peak current the device can withstand without damaging the LED die and wire bonds. It is not recommended that the device be operated at peak currents beyond the Absolute Maximum Peak Forward Current.

Electrical/Optical Characteristics at $T_A = 25^{\circ}C$

Symbol	Description	Min.	Тур.	Max.	Unit	Test Condition
$\overline{V_F}$	Forward Voltage		1.8	2.2	V	I _F = 20 mA
$\overline{V_R}$	Reverse Breakdown Voltage	5.0	15.0		V	I _R = 100 μA
$\overline{\lambda_{p}}$	Peak Wavelength		645		nm	Measurement at Peak
$\overline{\lambda_{d}}$	Dominant Wavelength		637		nm	Note 1
$\Delta \lambda^{1/2}$	Spectral Line Halfwidth		20		nm	
$\overline{ au_{S}}$	Speed of Response		30		ns	Exponential Time Constant, e ^{-t} /T _S
С	Capacitance		30		pF	$V_F = 0$, $f = 1 MHz$
Rθ _{J-PIN}	Thermal Resistance		260 ^[3] 210 ^[4] 290 ^[5]		°C/W	Junction to Cathode Lead
η_V	Luminous Efficacy		80		lm/W	Note 2

Notes:

- 1. The dominant wavelength, λ_{d} , is derived from the CIE chromaticity diagram and represents the color of the device.
- The radiant intensity, I_e, in watts per steradian, may be found from the equation I_e = I_V/η_V, where I_V is the luminous intensity in candelas and η_V is luminous efficacy in lumens/watt.
- 3. HLMP-D101.
- 4. HLMP-D105.
- 5. HLMP-K101/-K105.

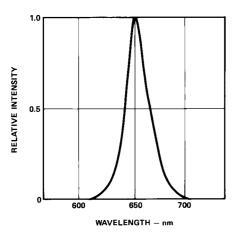


Figure 1. Relative intensity vs. wavelength.

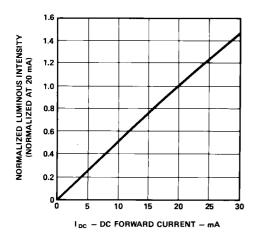


Figure 3. Relative luminous intensity vs. dc forward current.

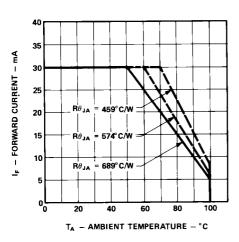


Figure 5. Maximum forward dc current vs. ambient temperature. Derating based on T_J MAX. = 110 °C.

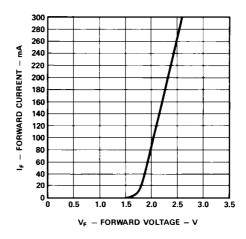


Figure 2. Forward current vs. forward voltage.

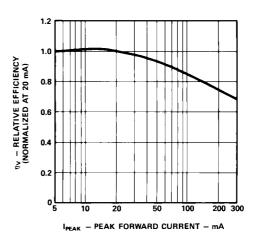


Figure 4. Relative efficiency vs. peak forward current.

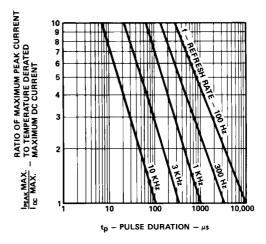
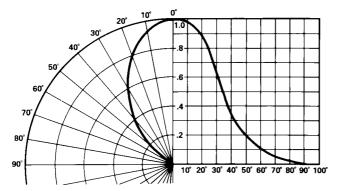


Figure 6. Maximum tolerable peak current vs. peak duration (I_{PEAK} MAX. determined from temperature derated I_{DC} MAX.).



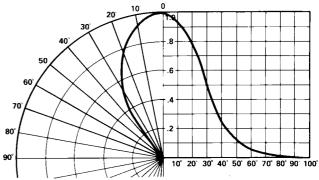
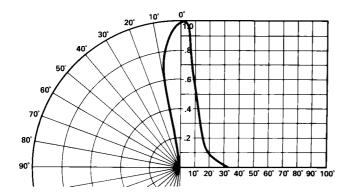


Figure 7. Relative luminous intensity vs. angular displacement. HLMP-D101.

Figure 8. Relative luminous intensity vs. angular displacement. HLMP-K101.



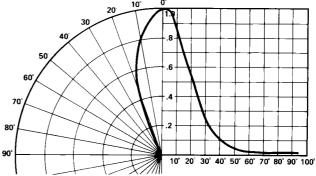


Figure 9. Relative luminous intensity vs. angular displacement. HLMP-D105.

Figure 10. Relative luminous intensity vs. angular displacement. HLMP-K105.

Intensity Bin Limits

		Intensity Range (mcd)				
Color	Bin	Min.	Max.			
Red	[24.8	39.6			
	J	39.6	63.4			
	K	63.4	101.5			
	L	101.5	162.4			
	M	162.4	234.6			
	N	234.6	340.0			
	0	340.0	540.0			
	Р	540.0	850.0			
	Q	850.0	1200.0			
	R	1200.0	1700.0			
	S	1700.0	2400.0			
	T	2400.0	3400.0			
	U	3400.0	4900.0			
	V	4900.0	7100.0			
	W	7100.0	10200.0			
	Χ	10200.0	14800.0			
	Υ	14800.0	21400.0			
	Z	21400.0	30900.0			

Maximum tolerance for each bin limit is \pm 18%.

Mechanical Option Matrix

Mechanical Option Code	Definition
00	Bulk Packaging, minimum increment 500 pcs/bag
01	Tape & Reel, crimped leads, minimum increment 1300 pcs (T-1 3/4)/1800 pcs (T-1)
02	Tape & Reel, straight leads, minimum increment 1300 pcs (T-1 3/4)/1800 pcs (T-1)
A1	Right Angle Housing, uneven leads, minimum increment 500 pcs/bag
A2	Right Angle Housing, even leads, minimum increment 500 pcs/bag
B1	Right Angle Housing, uneven leads, minimum increment 500 pcs/bag
B2	Right Angle Housing, even leads, minimum increment 500 pcs/bag
DD	Ammo Pack, straight leads in 2K increment
UQ	Ammo Pack, horizontal leads in 2K increment

Note:

All categories are established for classification of products. Products may not be available in all categories. Please contact your local Agilent representative for further clarification/information.

www.agilent.com/semiconductors

For product information and a complete list of distributors, please go to our web site.

For technical assistance call:

Americas/Canada: +1 (800) 235-0312 or

(916) 788-6763

Europe: +49 (0) 6441 92460 China: 10800 650 0017 Hong Kong: (+65) 6756 2394

India, Australia, New Zealand: (+65) 6755 1939 Japan: (+81 3) 3335-8152 (Domestic/International), or 0120-61-1280 (Domestic Only)

Korea: (+65) 6755 1989

Singapore, Malaysia, Vietnam, Thailand, Philippines, Indonesia: (+65) 6755 2044

Taiwan: (+65) 6755 1843

Data subject to change.

Copyright © 2004 Agilent Technologies, Inc.

Obsoletes 5968-1440E

November 12, 2004

5988-2230EN

